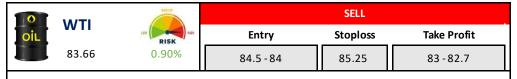
PMEX UPDATE





The scrip is trading below its 50DMA. The RSI resides at 42.

Marke.	GOLD		BUY				
1.05 559.9		RISK	Entry	Stoploss	Take Profit		
****	1,888.25	0.28%	1881 - 1884	1,873.1	1896 - 1912		

The scrip is trading above its 50 MA (4-hourly). The RSI resides at 47.

DREDITY SUIDOT 1 OZ PLATINUM BBD.0 FFEET 000000	PLATINUM (BUY				
	PLATIN	RISK	Entry	Stoploss	Take Profit		
	873.2	0.09%	860 - 867	857.83	878 - 881		

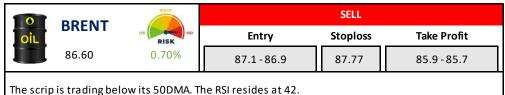
The scrip is trading above its 50 MA (4-hourly). The RSI resides at 48.


	COPPER	LEW RISK	SELL			
			Entry	Stoploss	Take Profit	
	3.59	0.12%	3.6026 - 3.598	3.63	3.5706 - 3.5514	

The scrip is trading below its 50DMA. The RSI resides at 39.

DOW	DISTOR	BUY					
DOW	RISK	Entry	Stoploss	Take Profit			
33,833	0.11%	33750 - 33775	33,607	33950 - 33980			

The index is trading above its 50 MA (4-hourly). The RSI resides at 43.

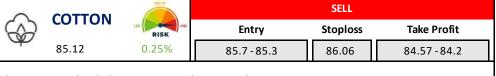




The scrip is trading above its 50 MA (4-hourly). The RSI resides at 50.

	SILVER	LEN RISK	BUY				
HO FINE SI VER 1 OPKOE	SILVER		Entry	Stoploss	Take Profit		
	22.12	0.72%	21.922 - 22	21.73	22.225 - 22.298		

The scrip is trading above its 50MA (4-hourl). The RSI resides at 43.



The scrip is trading below its 50DMA. The RSI resides at 42.



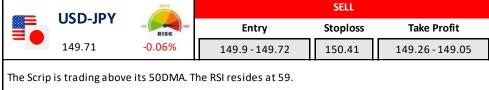
The index is trading below its 50DMA. The RSI resides at 48.

Abbasi and Company (Private) Limited

PMEX UPDATE







ELID	EUR-USD	LEW RISK NIEW	SELL				
EUR			Entry	Stoploss	Take Profit		
1.05	46	0.19%	1.057 - 1.0555	1.0600	1.0528 - 1.0501		
The control of the co							

	GBP-USD	RISK 0.25%	SELL				
			Entry	Stoploss	Take Profit		
	1.2204		1.2253 - 1.2233	1.2292	1.2171 - 1.2165		
The scrip is somehow risky as it trading below its 2000MA. The RSI resides at 41							

The scrip is somehow risky as it is trading below its 50DMA. The RSI resides at 42.

Major Headlines

Oil rallies, then pares gains sharply as US cites record production

Government estimates on production matter, oil bulls are beginning to realize. Oil rallied hard in New York's morning session on Thursday before US crude closed down for a third day in a row as the government reported a record high production for last week. Brent crude finished just a little higher. Oil prices gained almost \$2 per see more...

slides

Oil prices might not be getting the risk premium many thought The USD/JPY rallies sharply following the US 10-year Treasury from the Middle East's latest conflagtration but gold seems to be acing it, back in its role as a safe haven of choice especially after the dollar's crumble this week. see more...

Wall Street falls as Treasury yields rise, investors digest inflation dat,

Wall Street's main indexes fell on Thursday as bond yields rose and data showed consumer prices rose more than anticipated in September, clouding the Federal Reserve's interest rate outlook. Surging shelter costs pushed consumer prices higher last month, while the annual increase in the core figure, The US Bureau of Labor Statistics (BLS) reported that excluding volatile food and energy components see more...

Gold hits 2-week high, within striking range of \$1,900 as dollar USD/JPY skyrockets amidst surging US Treasury yields following a slight inflation jump

> bond yield footsteps after the US Bureau of Labor Statistics (BLS) revealed that inflation jumped slightly in September, contradicting dovish stances see more...

EUR/USD dives amidst US inflation resurgence, stirring the pot for potential Fed action

The Euro (EUR) tumbles more than 0.60% versus the Greenback (USD) following a hotter-than-expected US inflation report, which triggered the EUR/USD drop below the 1.0600 figure toward the 1.0550 region at the time of writing. September's Consumer Price Index (CPI) rose see more...

Pound Sterling tumbles on hotter US headline inflation data

The Pound Sterling (GBP) faces intense selling pressure as the stable United States core Consumer Price Index (CPI) for September month has weakened the risk appetite of the market participants. The outlook for the GBP/USD pair dampened as the Office for National see more...

Abbasiand Company (Private) Limited

ECONOMIC CALENDAR



Event	Dates	Time	Currency	Importance	Actual	Forecast	Previous
PPI (MoM) (Sep)	11-Oct-23	5:30 PM	USD	High Volatility	0.50%	0.30%	0.70%
FOMC Meeting Minutes	11-Oct-23	11:00 PM	USD	High Volatility			
GDP (MoM) (Aug)	12-Oct-23	11:00 AM	GBP	High Volatility	0.20%	0.20%	-0.50%
Core CPI (MoM) (Sep)	12-Oct-23	5:30 PM	USD	High Volatility	0.30%	0.30%	0.30%
CPI (YoY) (Sep)	12-Oct-23	5:30 PM	USD	High Volatility	3.70%	3.60%	3.70%
CPI (MoM) (Sep)	12-Oct-23	5:30 PM	USD	High Volatility	0.40%	0.30%	0.60%
Initial Jobless Claims	12-Oct-23	5:30 PM	USD	High Volatility	209K	210K	207K
Crude Oil Inventories	12-Oct-23	8:00 PM	USD	High Volatility	10.176M	0.492M	-2.224M

Source: Investing.com

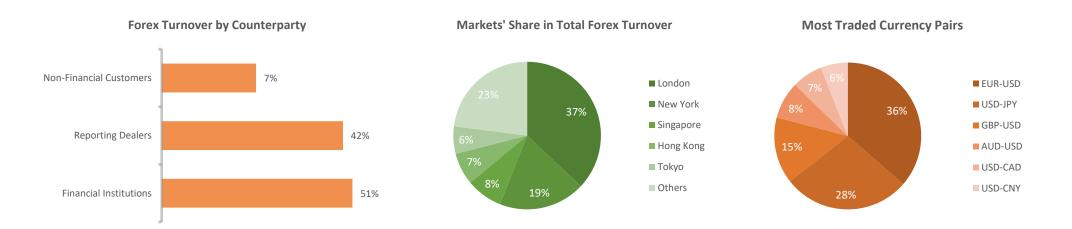
Abbasiand Company (Private) Limited

FOREX MARKETS' STATISTICS





Note: This chart shows the normal forex trading times of all the major forex trading centers across the globe in Pakistan Standard Time.



Sources: ACPL Research, Forexmarkethours, Dailyfx, Ig

Abbasiand Company (Private) Limited 4

DISCLAIMER

This report has been prepared by Abbasi and Company (Private) Limited and is provided for information purposes only. Abbasi and Company (Private) Limited (ACPL) is engaged in brokerage business of commodities futures in Pakistan and to provide the trading/ execution facility on Pakistan Mercantile Exchange (PMEX). There is risk of loss in trading in derivatives (futures). The author, directors and other employees of Abbasi and Company (Private) Limited and its affiliates cannot be held responsible for any loss in trading. Futures; futures on margin carries a high level of risk and may not be suitable for all investors. The high degree of leverage can work against the investor/ traders. Before deciding to invest in Commodity derivatives, you should carefully consider your investment objectives, level of experience, and risk appetite. The possibility exists that you could sustain a loss of some or all of your initial investment and therefore you should not invest money that you cannot afford to lose. You should be aware of all the risks associated with futures trading in commodities and other financial products. We take no responsibility for any loss made in investment on any instruments through us. In any event Abbasi and Company (Private) Limited, its affiliates, agents will not be liable to anyone for any loss made or action taken for investment/ trading. Abbasi and Company (Private) Limited, its affiliates, directors and employees cannot be held responsible for any loss in trading due to any problem in connectivity; failure of system; technical problem in the software or any other reason whatever.

All the reports/ recommendations/ trading calls/ opinions are advisory in nature and contains the opinions of the author, which are not to be construed as investment advices. The author, directors and other employees of Abbasi and Company (Private) Limited and its affiliates cannot be held responsible for the accuracy of the information presented herein or for the results of the positions taken based on the opinion

Derivatives trading involve substantial risk. The valuation of the underlying may fluctuate, and as a result, clients may lose their entire original investment. In no event should the content of this research report be construed as an express or an implied promise, guarantee or implication by, or from, Abbasi and Company (Private) Limited that you will profit or that losses can, or will be, limited in any manner whatsoever. Past results are no indication of future performance. The information provided in this report is intended solely for informative purposes and is obtained from sources believed to be reliable. Information is in no way guaranteed. No guarantee of any kind is implied or possible where projections of future conditions are attempted. Investments in securities market are subject to market risks, read all the related documents carefully before investing.

All rights reserved by Abbasi and Company (Private) Limited. This report or any portion hereof may not be reproduced, distributed, or published by any person for any purpose whatsoever. Nor can it be sent to a third party without prior consent of Abbasi and Company (Private) Limited. Action could be taken for unauthorized reproduction, distribution, or publication.

The research analyst, primarily involved in the preparation of this report, certifies that (1) the views expressed in this report accurately reflect his/her personal views about the subject commodity/index /currency pair and (2) no part of his/her compensation was, is or will be directly or indirectly related to the specific recommendations or views expressed in this report.

DISCLOSURE

Following exchange rates are used to convert investment and profit values:

- USD/PKR: 278.58

JPY/PKR: 1.87

To arrive at our Target Price, Abbasi & Company (Private) Limited uses following methods:

- Technical Analysis
- Fundamental Analysis

Furthermore, profit and returns are inclusive of all expenses including PMEX Fee, ACPL Fee & Sales Tax

RESEARCH DISSEMINATION POLICY

Abbasi & Company (Private) Limited endeavors to make all reasonable efforts to disseminate research to all eligible clients in a timely manner through either physical or electronic distribution such as email, fax mail etc. Nevertheless, all clients may not receive the material at the same time.

PREPARED BY

Haroon Abdul Razzaq Phone: (+92) 42 38302028 Ext: 116

EXI: 110

Email: haroon@abbasiandcompany.com

RESEARCH DEPARTMENT

6 - Shadman, Lahore Phone: (+92) 42 38302028; Ext: 116, 117 Email: research@abbasiandcompany.com web: www.abbasiandcompany.com

HEAD OFFICE

6 - Shadman, Lahore Phone: (+92) 42 38302028 Email: support@abbasiandcompany.com web: www.abbasiandcompany.com